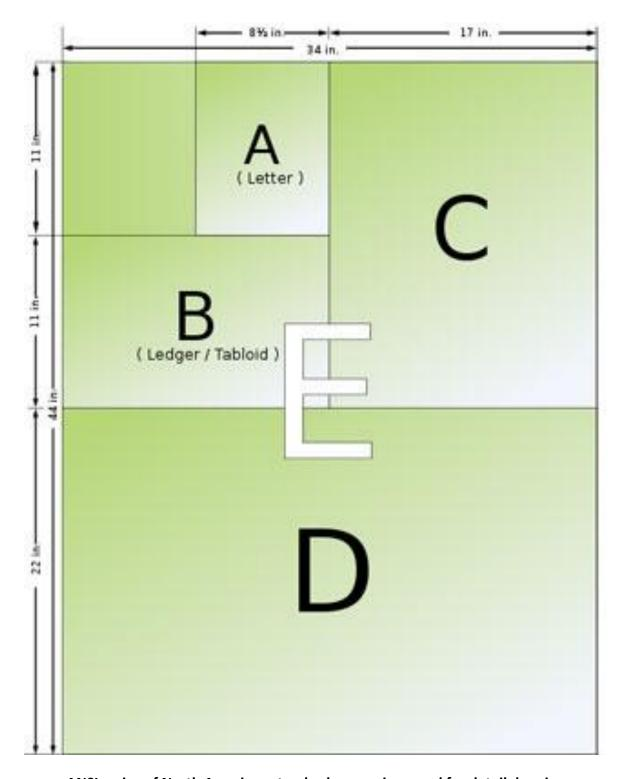
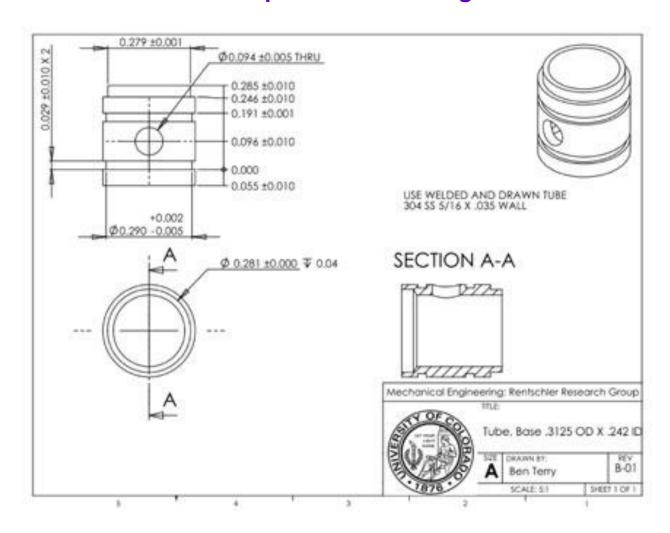
ANSI Standard Paper Sizes for Detail Drawings




ANSI series of North American standard paper sizes used for detail drawings.

Example Detail Drawing



A detail drawing of a tube base shows the front, bottom, and isometric views with dimensions specified.

The Seven Drawing Views of Third Angle Projection



In this illustration of third angle projection, you can see the seven drawing views: left, front, right, back, top, bottom, isometric.

Source: 2010 Benjamin S. Terry, ITL Program, College of Engineering, University of Colorado Boulder